




Addition and Subtraction Hands-on Activity



The color pages can be copied onto cardstock and laminated. Cut the small boxes apart and use them for creating addition and subtraction stories. They can be used by the teacher for story telling in whole or small groups.

The black copies are for students to use to follow the teacher's story or to create their own.

Here is a sample story:

"The ballering bear got home from her lessons first. Fight after she got home the exercising bear and the grandma with cookies arrived. How many bears are now in the house?"


1 + 2 = 3


These activities are from 3 of our other units:


Fairy Tales Eek, a Mouse Snowflakes





Graphics by DJ Inkers

















Thank you for purchasing this product! Please remember that there is a copyright on all products purchased from this store.

Ocopyright 2013. KD Creations. All rights reserved. Permission is granted to copy pages specifically designed for student or teacher use by the original purchaser or licensee. The reproduction of any other part of this product is strictly prohibited. Copying any part of this product and placing it on the Internet in any form (even a personal/classroom website) is strictly forbidden. Doing so makes it possible for an Internet search to make the document available on the Internet, free of charge, and is a violation of the Digital Millennium Copyright Act (DMCA).